EL-GFX-1 Graphing Temperature Data Logger





Features

- $-30 \text{ to } +80 \text{ }^{\circ}\text{C} \text{ } (-22 \text{ to } 176 \text{ }^{\circ}\text{F}) \text{ measurement range}$
- Stand-alone operation

Powered by replaceable batteries

Built-in temperature sensor

Built-in date and time clock

Deep on-board memory of 251,928 readings

Built-in graphics display for temperature trending, high/low capture, and more

- IP67 construction resists dust ingress and water submersion up to 1 meter
- Programmable high/low alarm thresholds
- Both audible and visual alarm states

Total Record Time vs Sampling Interval

| Sampling Interval | Record Time | |
|---------------------------|-------------|--|
| 1 sample every 10 seconds | 29 days | |
| 1 sample every 15 seconds | 43 days | |
| 1 sample every 20 seconds | 58 days | |
| 1 sample every 30 seconds | 87 days | |
| 1 sample every 1 minute | 174 days | |
| 1 sample every 5 minutes | 349 days | |
| 1 sample every 10 minutes | > 2 years | |
| 1 sample every 15 minutes | > 2 years | |
| 1 sample every 20 minutes | > 2 years | |
| 1 sample every 30 minutes | > 2 years | |
| 1 sample every 1 hour | > 2 years | |

Programmable Elements

- · Logger name
- °F or °C
- Sampling interval

10, 15, 20, 30 seconds

1, 2, 5, 10, 15, 20, 30 minutes

1 hour

• LCD control to maximize battery life

LCD and backlight on for 15 sec after button press

LCD always on, backlight on for 15 sec after button press

• Security setting

Allow/disallow the viewing and the adjustment of settings when deployed

- High and low temperature alarm thresholds
- Alarm delay the number of consecutive samples after a threshold breech before an alarm is triggered
- Enable/disable status LEDS (sampling, alarm)
- Enable/disable audible alarm

Record trigger

Immediate

When the logger button is pressed

Less or greater than a programmable temperature value

At a specific date and time

EL-GFX-1 Description

The EL-GFX-1 data logger offers a cost-effective approach to temperature data logging. Its integrated USB interface allows the instrument to be configured by any Windows-based PC. Typical programmable parameters include a unique data logger name, °F or °C temperature scale, sampling interval (10 seconds to 1 hour), high and low alarm limits, security settings, triggered recording parameters, and more. The GFX-1 is powered by two replaceable (non-rechargeable) ½ AA lithium batteries, for long-life recordings typically up to one year.

Model EL-GFX-1 provides a security option that can prohibit tampering of the logger in any manner that would affect recorded data after deployment.

The GFX also supports a programmable alarm delay feature, from immediate to after 250 readings. This is useful where temperature is known to fluctuate momentarily into an alarm threshold, but does not necessarily indicate an alarm condition. For example, the logger is placed inside a freezer or refrigerator. If the door opens the temperature will momentarily rise, but the logger can be configured to ignore that increase for a programmed number of samples before triggering an alarm.

During deployment, status LEDS provide continuous visual feedback of sampling events, battery status, and alarm states. In addition, three front panel function buttons allow you to view the memory consumed (0-100 %), the number of readings contained in the logger's memory, and the current battery capacity (0-100 %.) The last recorded temperature can also be viewed, along with historical temperature data in the form of minimum and maximum temperatures logged during the current recording cycle, as well as an historical temperature trend plot. Using front panel buttons you can also start and stop the logger and view pre-programmed alarm thresholds.

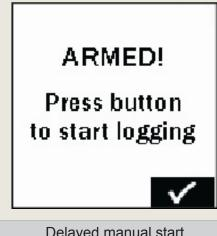
The GFX-1 is programmed using software that is provided with the instrument. The software programs all operating parameters and options. When a logging session is complete, the GFX logger is plugged into any computer onto which the software is installed using the supplied cable. Options in the software allow the GFX logger to upload time, date and recorded data to the PC where they can be graphed in a cursor-based chart that displays temperature as a function of recorded time and date. A single mouse click can export the data to Microsoft Excel for detailed analysis and report generation.

The EL-GFX-1 is provided with everything you need to begin taking temperature measurements: USB cable for connecting it to a PC, batteries, and software (downloadable, no CD provided.) Also provided is a convenient wall clip that can be either permanently attached to a surface, or temporarily attached to a ferrous surface via the integrated magnet.

Sensor Window Alaka Sensor Window Sensor Window Sensor Window Alaka Sensor Window Sensor

EL-GFX-1 Operating Modes (actual GFX screen images)

Start options (Immediate start not shown):



IDELAYED START

Starts logging at

|10:30:00 04/03/12

Delayed time/day start


IDELAYED START

Starts logging when temperature >36.2°C

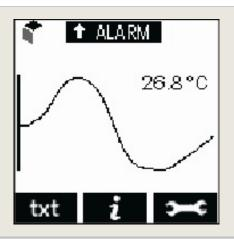
Delayed temperature start

Delayed manual start

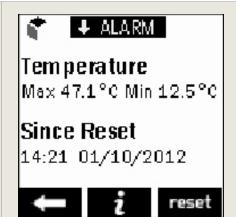
Data display options:



Current temperature (low alarm triggered)



Trend plot with current temp (high alarm triggered)



Summary

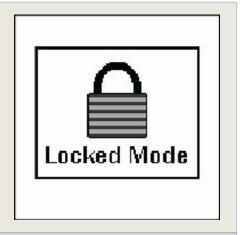
General status and local control:



Logger status screen



General control



Locked mode prohibits local adjustments

EL-GFX-1 Specifications

| Specification | Minimum | Typical | Maximum | Unit |
|------------------------------|------------------|-------------|--------------|---------|
| Measurement Range | -30 (-22) | | +80 (+176) | °C (°F) |
| Internal Resolution | | 0.1 | | °C (°F) |
| Accuracy (overall error) | | ±0.2 (±0.4) | | °C (°F) |
| Logging Rate (configurable) | every 10 seconds | | every 1 hour | |
| Operating Temperature Range* | -30 (-22) | | +80 (+176) | °C (°F) |
| Battery Life** | | 1 | | Year |

^{*}At temperatures below -5°C the LCD will exhibit slower response times. The LCD will be disabled at temperatures under -20°C and above 70°C.

WARNING: Do not exceed operating temperatures.

EL-GFX-1 Ordering Information

| Description | Order Number | | |
|--|--------------|--|--|
| EL-GFX-1 Data Logger Includes data logger, two (2) batteries (preinstalled), USB cable (31-inches), mounting clip, downloadable configuration, review and Excel export software. | EL-GFX-1 | | |
| Optional Accessories | | | |
| Spare Battery Please note: 2 batteries are required to run the EL-GFX-1 data logger. | BAT-3V6 | | |

Included



EL-GFX-1 Data Logger



Mounting Clip



Software (Via Download)



USB Cable (31 inches)



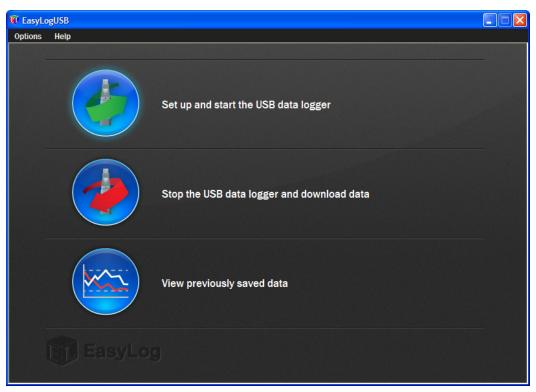
2 Batteries (preinstalled)

^{**}At 25°C and 10 minute logging rate with no alarm LEDs or sounder and minimal LCD use.

EL-GFX-1 Included Software Overview

Software included with EL-GFX Series instruments allows complete instrument configuration, data retrieval, review, and single-click export facility to Microsoft Excel.

Top EL-GFX Software Menu



Typical EL-GFX Configuration Procedure:

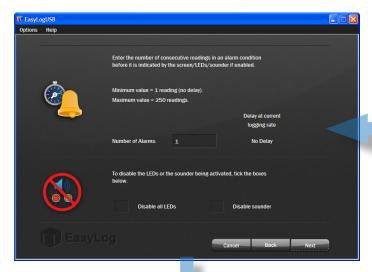


Name the GFX logger and set its temperature scale and logging interval.

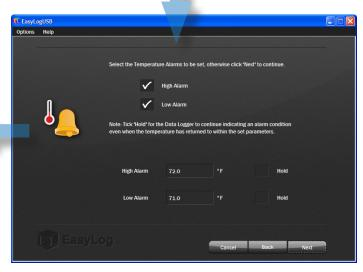


Configure the logger's LCD behavior and security level.

EL-GFX-1 Included Software Overview (continued)



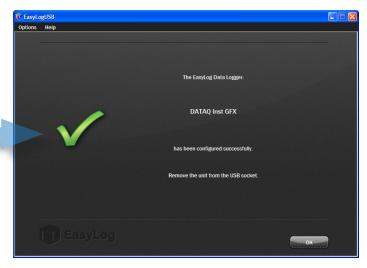
Configure alarm delay time and methods



Configure alarm thresholds and behavior



Configure logging start conditions



Configuration Complete!

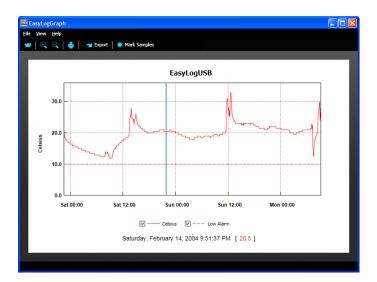
Upload Logger Data



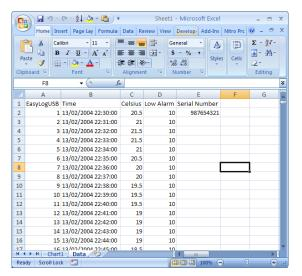
Review the stored logging sessions and define where they'll be saved.

EL-GFX-1 Included Software Overview (continued)

Review Uploaded Logger Data



Cursor-based review of recorded data with time and date stamps



Single-click export to Microsoft Excel.

EL-GFX Series Graphing Data Loggers

EL-GFX Data Logger series products are a line of low cost, compact, battery-operated data loggers with a graphical display. Each product in the line offers a specific measurement function and range.



EL-GFX-1 Temperature Data Logger Measures -30 to +80 °C (-22 to 176 °F)



EL-GFX-DTP Temperature Data Logger with Probe Measures -40 to +125°C (-40 to +257°F)



EL-GFX-2 Temperature and Humidity Data Logger Measures -30 to +80 °C (-22 to 176 °F) and 0-100%RH



EL-GFX-2+High Accuracy Temp and RH Data Logger Measures -30 to +80 °C (-22 to 176 °F) and 0-100%RH



EL-GFX-DTC Thermocouple Temperature Data Logger Supports K, J, and T type Thermocouples



EL-GFX-TC Thermocouple Temperature Data Logger Supports K, J, and T type Thermocouples

330-668-1444 8 www.dataq.com

Lascar Data Logger Product Lines

EL-USB Data Loggers



Lascar EasyLog model EL-USB series products are a line of low cost, compact, battery-operated data loggers with built-in memory and a USB interface for easy setup and data download. Each product in the line offers a specific measurement function (including temperature, voltage, process current, and more).

EL-GFX Data Loggers



The EL-GFX line of data loggers is the latest release from Lascar Electronics with similar functionality of the EL-USB series with an added graphic display for data

EL-WiFi Data Loggers



Lascar's EL-Wifi Data Logger series products are low cost, compact, battery-operated data loggers with wireless connectivity to any PC over a WiFi router. Each product in the line features a large, easy-to-read display of current measurements, and is purchased for specific measurement functions.



241 Springside Drive Akron, Ohio 44333 Phone: 330-668-1444 Fax: 330-666-5434

Data Acquisition Product Links

(click on text to jump to page)

Data Acquisition | Data Logger